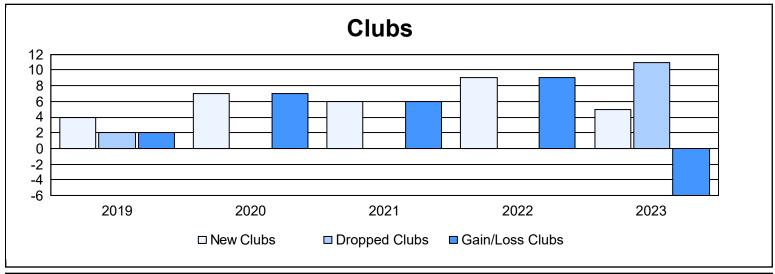
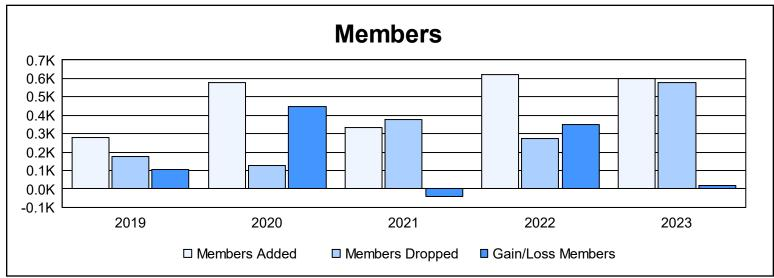
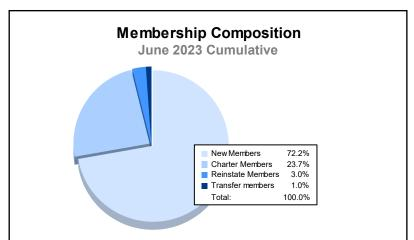
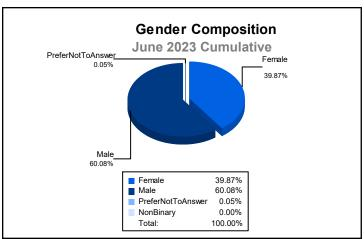
District 411 B As of June 2023 Cumulative

Year	New Clubs	Dropped Clubs	Gain/ Loss Clubs	New Members	Charter Members	Reinstate Members	Transfer Members	Total Member Added	Total Members Dropped	Gain/ Loss Members
2018-2019	4	2	2	180	96	3	0	279	175	104
2019-2020	7	0	7	336	221	17	1	575	125	450
2020-2021	6	0	6	165	162	7	0	334	376	-42
2021-2022	9	0	9	378	229	16	0	623	275	348
2022-2023	5	11	-6	432	142	18	6	598	577	21
Average	6	3	4	298	170	12	1	482	306	176









MBR0065 Page 2 of 2 5/10/2024 0:27:49PM